

Gilman since 1841 www.gilman-group.com



Add Opti-myst®

to your designs

The Dimplex Professional Opti-myst® range caters for fireplace manufacturers, furniture designers and architects. Opti-myst® cassettes can be the vital ingredient for creating an individual piece of bespoke furniture or an eye-catching focal point.

Alternatively an Opti-myst® chassis can be used within a surround to produce a stunning fireplace suite. In fact, the possibilities are endless – and are just waiting for your designs.





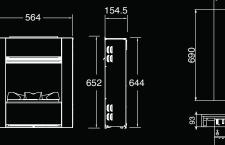
WALL ENGINE (OMWFC20)

- Opti-myst® flame and smoke effect
- Multiple worldwide patents pending
- Fully variable flame and smoke intensity control
- Silent flame and smoke effect operation
- Dichroic Xenon bulbs with extended life
- 1L Easy refill water tank
- concealed fan heater
- Opti-myst® effect can be used independently of heat
- Virtually maintenance-free



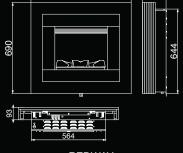
Surround of Wall Engine

- 1kW and 2kW heat selection from Product Dimension (mm)



WALL ENGINE

REDWAY



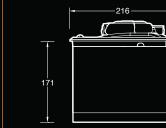


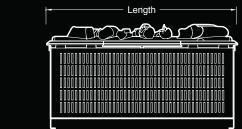
- Medium width Opti-myst® cassette
 - As used in Dimplex Westbrook and Oakhurst
 - Realistic Opti-myst® flame and smoke effect
 - Fully variable flame and smoke intensity control
 - Remote control
 - Quick-fit IEC (kettle) connection
 - No heat
 - Power consumption : 180W

- Large width Opti-myst® cassette
- Realistic Opti-myst® flame and smoke effect

- Quick-fit IEC (kettle) connection
- No heat

Product Dimension (mm)





 Model
 Length

 CAS400NH
 405 mm

 CAS600NH
 564 mm

- Fully variable flame and smoke intensity control
- Remote control
- Power consumption : 180W

Product Dimension (mm)

Power consumption: 240W

500 or 1000 cassettes

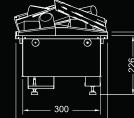
Adjustable sound

Remote control

No heat

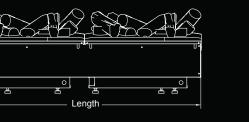
LED glowing log bed

Can be connected in series to other





- Realistic Opti-myst® flame and smoke effect Realistic Opti-myst® flame and smoke effect
- Can be plumbed to water supply or bottled fed Can be plumbed to water supply or bottled fed
 - Can be connected in series to other 500 or 1000 cassettes
- Fully variable flame and smoke effect Fully variable flame and smoke effect
 - Adjustable sound
 - LED glowing log bed
 - Remote control
 - No heat
 - Power consumption : 480W



Model	Length
CAS500	508 mm
CAS1000	1017 mm